

PRODUCT SHEET

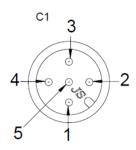
M12-C312 cable

2TLA020056R2100

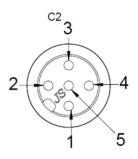
3 m cable 5 x 0.34 mm2 + shield with straight M12-5 female + male connectors. Shield connected to pin3 (OV) on male connector.



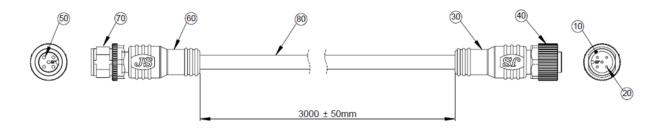
Pin configuration



C1	Wire	C2
1	Brown	1
2	White	2
3	Blue	3
3	Shield	-
4	Black	4
5	Grey	5



Material



Qty	Unit	Pos.	Description
1	pcs	10	O-ring green OD 9.6,ID6.39
5	pcs	20	Female terminal (brass,6u" gold plated)
2	g	30	M12 female housing (PA6.6 30%GF)
1	pcs	40	M12 brass nut nickel plated
5	g	50	Male terminal (brass,6u" gold plated)
1	pcs	60	M12 male housing (PA6.6 30%GF)
1	pcs	70	M12 brass screw nickel plated
3050	mm	80	UL2426 OD5.5mm (5x0,34mm²) black PVC

_

Ordering information

Description	Туре	Order code
M12-C312 3m cable M12-5 female and male connector	M12 Cable	2TLA020056R2100

_

Technical data

Technical data	
Specification	UL2464 22AWG
Conductor Size	22 tinned copper (AWG), 0.34mm²
Insulation Material	PVC (RoHS)
Insulation Outer Diameter	1.3 +/- 0.10 mm
Insulation Color	Brown, White, Blue, Black, Gray
Jacket Material	PVC (RoHS)
Jacket Outer Diameter	5.5 +/- 0.20 mm
Jacket Color	Black
Nominal Voltage	24 V DC
Maximum Rated Voltage	36 V DC
Maximum Rated Temperature	80 ° C
IP Class	IP67/IP69K
Conductor Resistance	60.25 Ω/KM 20° C
Insulation Resistance	2.5 MΩ/KM 25° C

_

Cable markings

ABB % AWM 2464 22AWG VW-1 80°C 300V E343967 FINECABLES C% AWM 22AWG I/II A FT1 80°C 300V +LF+ Max 36VDC

ABB AB
Jokab Safety
Varlabergsvägen 11
SE-43439 Kungsback

SE-43439 Kungsbacka Tel. +46 (0) 21-32 50 00

www.abb.com/jokabsafety

Note

We reserve the right to make technical changes or modify the contents of this document without prior notice. With regard to purchase orders, the agreed particulars shall prevail. ABB AB does not accept any responsibility whatsoever for potential errors or possible lack of information in this document.

Copyright© 2019 ABB All rights reserved